

Employer survey 2017

Analysis of results

Introduction

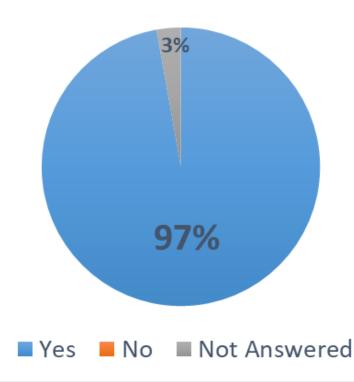


- The survey was completed by 24 Natspec member organisations
- Responses were received by 250 employers
- Employers were asked questions covering pre-placement administration, work placements, and support they received
- Employers were asked to give an overall rating regarding how the college had worked with them

1. Pre-placement



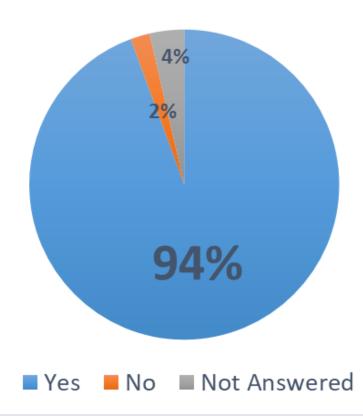
1. Is the pre-placement administration carried out effectively
(E.g. Health and Safety, Public liability insurance)



2. Employer's understanding of their expectations

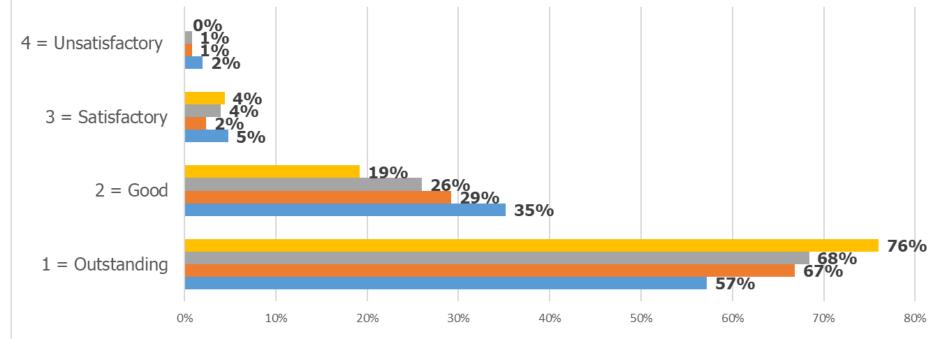


2. Are you clear about the college's expectations of you?



Arranging work placements

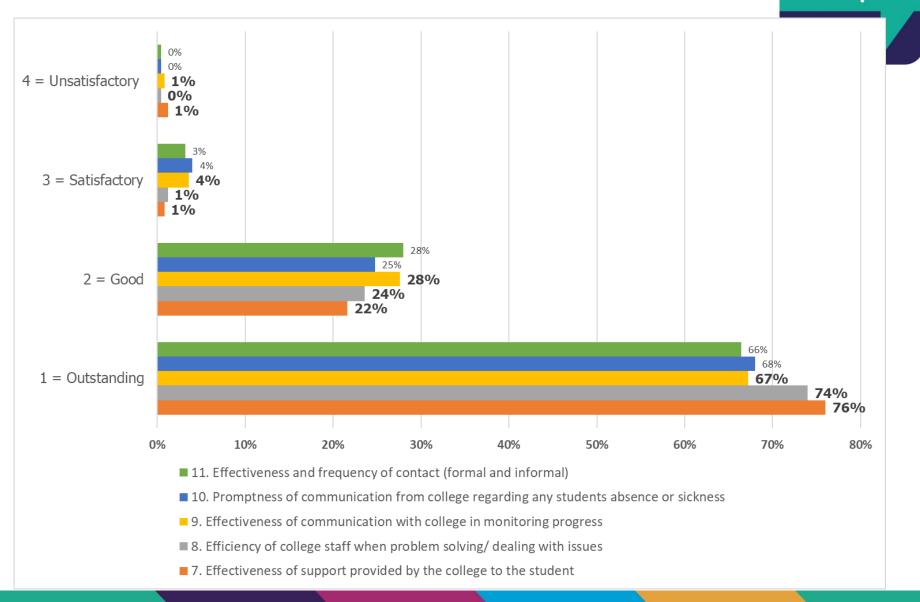




- 6. Giving clear details of the work placement arrangements (e.g. days, times, travel, etc) and keeping you informed about changes
- 5. Providing appropriate information about students needs that respects issues of confidentially and has been shared with the student
- 4. Providing guidance to ensure a proper induction for students
- 3. Providing accurate and updated details of college staff

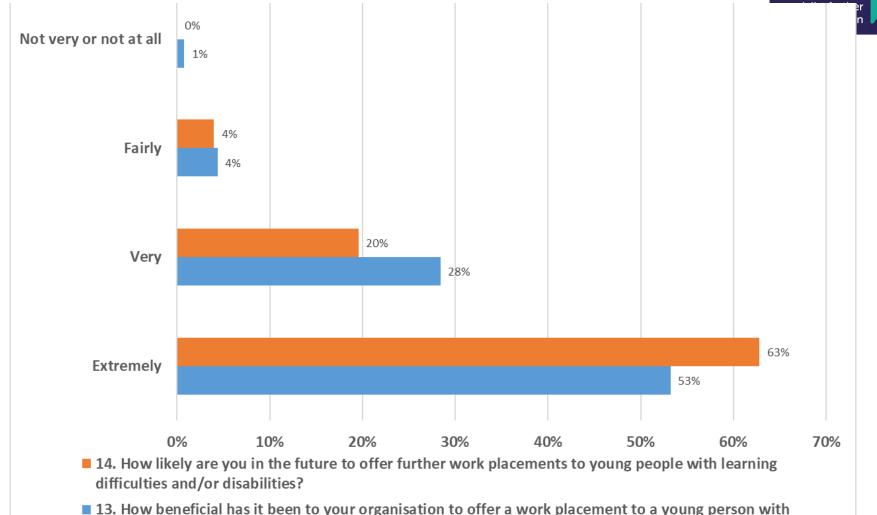
Support received by employer

Natspec



Comments on work placements





a learning difficulty and/or disability?

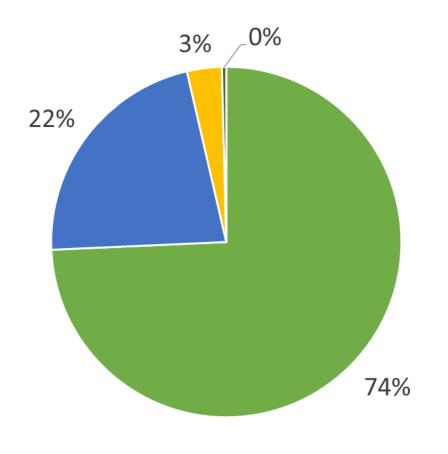
Disability confident



- 43 Employers (only 17%) had heard of Disability Confident
- Only 23 out of 250 employers (9%) have signed up to Disability Confident

Overall rating from 250 employers





2015: 96% Good / Outstanding

2016: 97% Good / Outstanding

2017: 96% Good / Outstanding

■ 1 = Outstanding

■ 2 = Good

3 = Satisfactory

■ 4 = Unsatisfactory